

DAILY SPICES REPORT

29 Jul 2025

- JEERA
- DHANIYA
- TURMERIC



Kedia Stocks & Commodities Research Pvt. Ltd.





NCDEX Future Market Update

Commodity	Expiry	Open	High	Low	Close	% Change
TURMERIC	20-Aug-25	12,902.00	13,066.00	12,710.00	12,904.00	-0.40
TURMERIC	20-Oct-25	13,202.00	13,370.00	13,028.00	13,334.00	0.23
JEERA	20-Aug-25	18,630.00	18,770.00	18,520.00	18,670.00	-0.64
JEERA	19-Sep-25	18,605.00	18,930.00	18,605.00	18,855.00	-0.66
DHANIYA	20-Aug-25	7,722.00	7,800.00	7,710.00	7,776.00	0.52
DHANIYA	19-Sep-25	7,756.00	7,846.00	7,756.00	7,834.00	0.69

Spot Market Update

Commodity	Place	Price	% Chg
Jeera	उंझा	19,450.85	0.35
Jeera	जोधपुर	18,900.00	-1.05
Dhaniya	गोंडल	7,696.50	0.24
Dhaniya	कोटा	8,127.20	0.79
Turmeric (Unpolished)	निजामाबाद	13,063.65	-0.87
Turmeric (Farmer Polished)	निजामाबाद	13,935.45	0.23

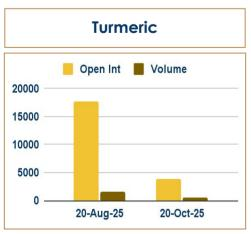
Currency Market Update

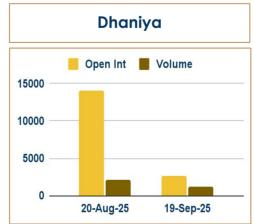
Currency	Country	Rates
USDINR	India	86.74
USDCNY	China	7.18
USDBDT	Bangladesh	122.55
USDHKD	Hongkong	7.85
USDMYR	Malaysia	4.23
USDAED	UAE	3.67
EURUSD	Europe	1.16

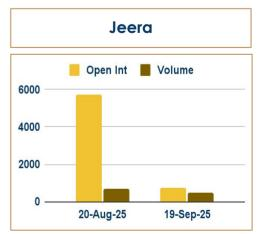
Open Interest Snapshot

Commodity	Expiry	% Change	% Oi Change	Oi Status
TURMERIC	20-Aug-25	-0.40	-0.90	Long Liquidation
TURMERIC	20-Oct-25	0.23	4.56	Fresh Buying
JEERA	20-Aug-25	-0.64	-5.15	Long Liquidation
JEERA	19-Sep-25	-0.66	21.53	Fresh Selling
DHANIYA	20-Aug-25	0.52	-4.56	Short Covering
DHANIYA	19-Sep-25	0.69	33.51	Fresh Buying

OI & Volume Chart







Page No. 2











Technical Snapshot



BUY JEERA AUG @ 18600 SL 18300 TGT 18900-19100. NCDEX

Spread JEERA SEP-AUG 185.00

Observations

Jeera trading range for the day is 18400-18900.

Jeera prices dropped due to weak domestic post retail season.

Only 3-4 lakh bags are expected to be traded by the end of the season, leaving a carry-forward stock of about 16 lakh bags

Total arrivals witnessed a marginal increase to 12,000 bags (55 kg each) as against 11,800 bags on the previous day.

In Unjha, a major spot market, the price ended at 19450.85 Rupees gained by 0.35 percent.

Trading Levels

Commodity	Expiry	Close	R2	R1	PP	\$1	S2
JEERA	20-Aug-25	18,670.00	18900.00	18780.00	18650.00	18530.00	18400.00
JEERA	19-Sep-25	18,855.00	19130.00	19000.00	18800.00	18670.00	18470.00









Technical Snapshot



BUY DHANIYA AUG @ 7750 SL 7650 TGT 7850-7950. NCDEX

Spread

DHANIYA SEP-AUG

58.00

Observations

Dhaniya trading range for the day is 7672-7852.

Dhaniya prices gains due to shortage of good quality stocks in the market.

Total coriander arrivals rose to 14,100 bags (each 40 kg) as against 13,100 bags in the previous session.

A large amount of old stock coming into the market as well as new crop weighed on prices.

In Gondal, a major spot market, the price ended at 7696.5 Rupees gained by 0.24 percent.

Trading Levels

Commodity	Expiry	Close	R2	R1	PP	\$1	S2
DHANIYA	20-Aug-25	7,776.00	7852.00	7814.00	7762.00	7724.00	7672.00
DHANIYA	19-Sep-25	7,834.00	7902.00	7868.00	7812.00	7778.00	7722.00









Technical Snapshot



BUY TURMERIC AUG @ 12900 SL 12700 TGT 13100-13300. NCDEX

Spread

URMERIC OCT-AUG

430.00

Observations

Turmeric trading range for the day is 12538-13250.

Turmeric prices dropped due to expected increase in acreage.

Turmeric acreage is expected to increase by 15-20% this season, supported by low competitive crop prices.

In April 2025 around 14,956.80 tonnes were exported as against 14,109.10 tonnes in April 2024 showing a rise of 6%.

In Nizamabad, a major spot market, the price ended at 13935.45 Rupees gained by 0.23 percent.

Trading Levels

Commodity	Expiry	Close	R2	R1	PP	\$1	S2
TURMERIC	20-Aug-25	12,904.00	13250.00	13078.00	12894.00	12722.00	12538.00
TURMERIC	20-Oct-25	13,334.00	13586.00	13460.00	13244.00	13118.00	12902.00

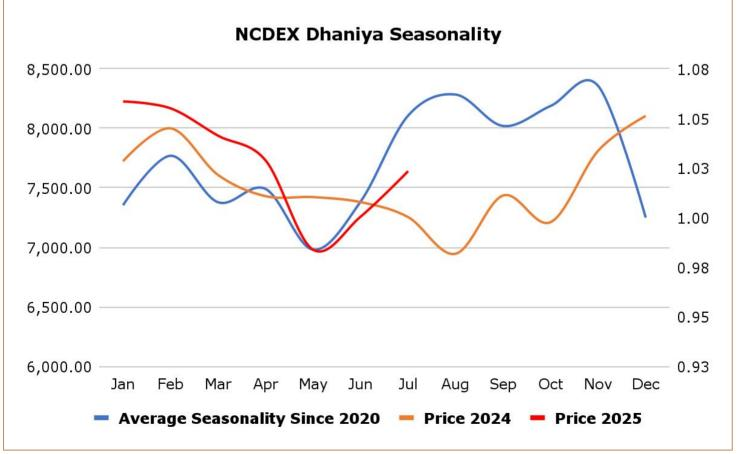













Page No. 6



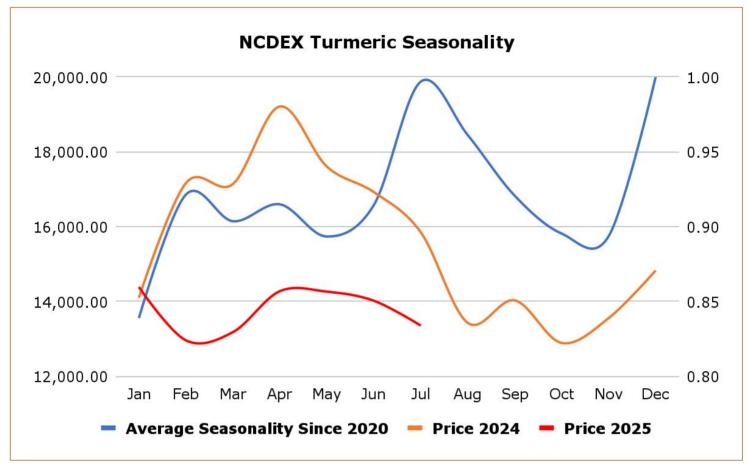


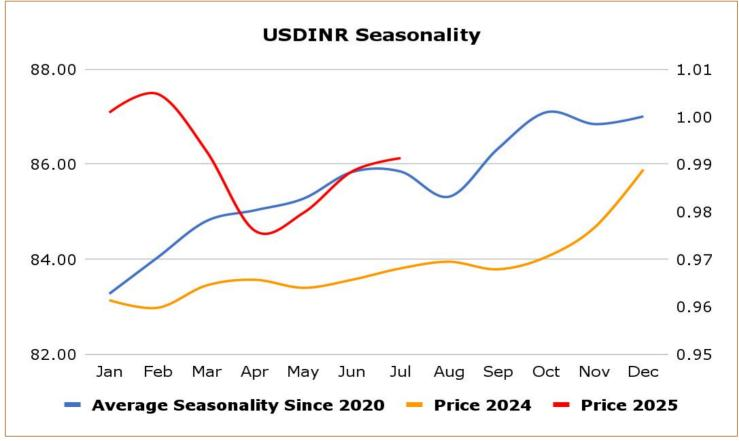






















This Report is prepared and distributed by Kedia Stocks & Commodities Research Pvt Ltd. Our SEBI REGISTRATION NUMBER - INH000006156. for information purposes only. The recommendations, if any, made herein are expressions of views and/or opinions and should not be deemed or construed to be neither advice for the purpose of purchase or sale through KSCRPL nor any solicitation or offering of any investment /trading opportunity. These information/opinions/ views are not meant to serve as a professional investment guide for the readers. No action is solicited based upon the information provided herein. Recipients of this Report should rely on information/data arising out of their own investigations. Readers are advised to seek independent professional advice and arrive at an informed trading/investment decision before executing any trades or making any investments. This Report has been prepared on the basis of publicly available information, internally developed data and other sources believed by KSCRPL to be reliable. KSCRPL or its directors, employees, affiliates or representatives do not assume any responsibility for or warrant the accuracy, completeness, adequacy and reliability of such information/opinions/ views. While due care has been taken to ensure that the disclosures and opinions given are fair and reasonable, none of the directors, employees, affiliates or representatives of KSCRPL shall be liable for any direct, indirect, special, incidental, consequential, punitive or exemplary damages, including lost profits arising in any way whatsoever from the information/opinions/views contained in this Report. The possession, circulation and/or distribution of this Report may be restricted or regulated in certain jurisdictions by appropriate laws. No action has been or will be taken by KSCRPL in any jurisdiction (other than India), where any action for such purpose (s) is required. Accordingly, this Report shall not be possessed, circulated and/ or distributed in any such country or jurisdiction unless such action is in compliance with all applicable laws and regulations of such country or jurisdiction. KSCRPL requires such a recipient to inform himself about and to observe any restrictions at his own expense, without any liability to KSCRPL. Any dispute arising out of this Report shall be subject to the exclusive jurisdiction of the Courts in India.



KEDIA STOCKS & COMMODITIES RESEARCH PVT LTD

Mumbai, India

SEBI REGISTRATION NUMBER - INHO00006156

For more details, please contact: +91 93234 06035 / 96195 51022

Email: info@kediaadvisory.com